

Our Institutional Experience (1 of 2)

In 2015, we performed an institutional review of our radiation dose index statistical distribution which demonstrated the need to optimize our CT body (chest, abdomen, pelvis) protocols based on patient size.

A subsequent "scoping" search of the adult weight-based CT protocol (WBP) literature returned many studies which demonstrated effective radiation dose reduction with WBPs.

However, very few studies identified could be defined as quality improvement (QI), in which the local contextual elements and processes associated with implementation of the WBPs were described.





Our Institutional Experience (2 of 2)

Therefore, we decided to perform a systematic review of the adult WBP medical literature to examine the availability of QI studies as defined by Baily et al. in their 2006 Hastings Center report:

"Systematic, data-guided activities designed to bring about immediate, positive changes in the delivery of health care..."
Hastings Cent Rep 2006;36:S1-S40.

This definition was also used by Larson et al. in *Guide to Effective Quality Improvement Reporting in Radiology*. Radiology 2014;271:561-73.





St. Michael's Inspired Care. Inspiring Science.

Systematic Review of the Adult Weight-Based Computed Tomography Protocol Literature for Clinical Implementation, Radiation Dose Optimization and Knowledge Translation

Recent Guidelines

The American Association of Physicists in Medicine (AAPM) CT Protocol Management and Review Practice Guidelines published in 2013 states that:

"...acquisition parameters [for CT] should be adjusted for patient size."

The AAPM also developed weight-based reference CT dose index values for common CT protocols; these are available for small (50-70 kg), average (70-90 kg) and large (90-120 kg) patients.





Recent Guidelines

The Joint Commission recently implemented diagnostic imaging requirements for accredited providers which include adoption of:

"...diagnostic CT imaging protocols based on current standards of practice, which address key criteria including...patient size and body habitus, and the expected radiation dose index range."





St. Michael's Inspired Care. Inspiring Science.

Systematic Review of the Adult Weight-Based Computed Tomography Protocol Literature for Clinical Implementation, Radiation Dose Optimization and Knowledge Translation

Advanced CT Dose Reduction Techniques

Common methods available

- Automatic exposure control
- Iterative reconstruction techniques
- Manual size-based adjustment of acquisition parameters such as tube voltage (kV) and tube current (mA)
- And now, automatic tube voltage selection

Image from www.auntminnie.com





Systematic Review of the Adult Weight-Based Computed Tomography Protocol Literature for Clinical Implementation, Radiation Dose Optimization and Knowledge Translation

Advanced CT Dose Reduction Techniques

Common methods available

• Automatic exposure control

• Iterative reconstruction techniques


• Manual size-based adjustment of acquisition parameters such as tube voltage (kV) and tube current (mA)

• And now, automatic tube voltage selection

UNIVERSITY OF TORONTO

St. Michael's

Inspired Care. Inspiring Science.



Slide 8

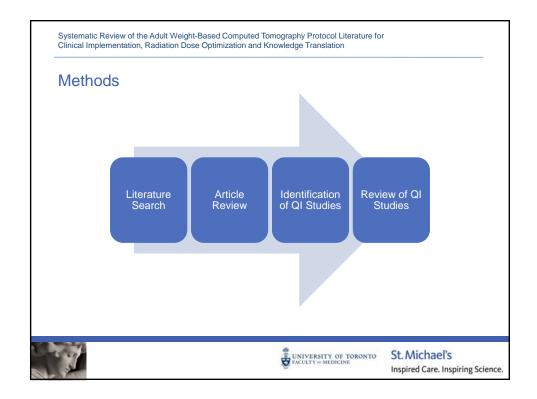
MK(M4 Like this diagram very much, save for paper. Marie Kathleen (Kate) MacGregor, 10/25/2016

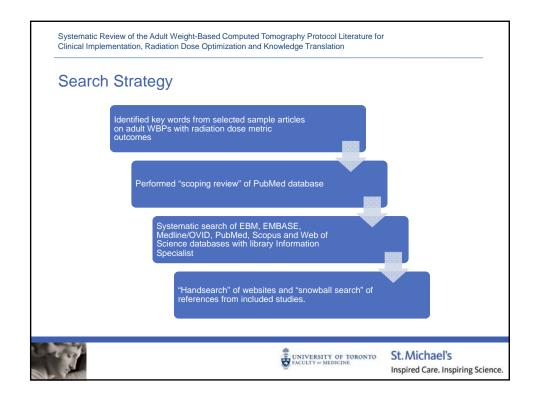
Objective

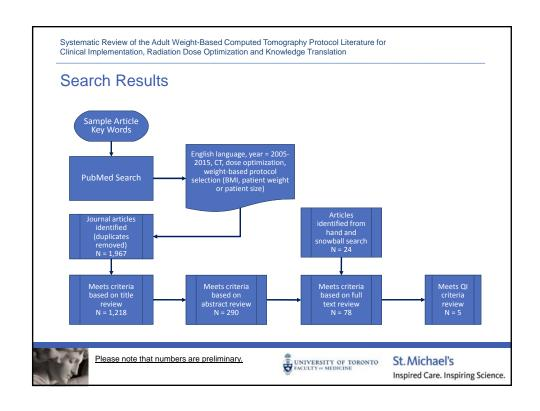
To review the adult WBP literature and identify QI studies that could guide implementation of these CT protocols into clinical practice for the optimization of radiation dose.














Review of the Quality Improvement Studies

Our goal was to assess whether the selected QI studies contained sufficient information to guide effective implementation of the described intervention.

Checklists were developed from the SQUIRE 2.0 guidelines and the Guide to Effective Quality Improvement Reporting in Radiology published by Larson et al.

The QI studies were scored "yes" or "no" for each checklist point by the three reviewers independently and differences were resolved by consensus.






Systematic Review of the Adult Weight-Based Computed Tomography Protocol Literature for Clinical Implementation, Radiation Dose Optimization and Knowledge Translation

SQUIRE 2.0 Guidelines

The Revised Standards for Quality Improvement Reporting Excellence guidelines are a reporting framework for systems-level work aimed at improving quality, safety and value in healthcare.

Sample from the checklist derived from the SQUIRE 2.0 guidelines.



Review of the quality improvement studies with the SQUIRE 2.0 guidelines and criteria adopted from Larson et al.

Domains Appropriate Methods											Question numbers from original checklists		
	Froemming"		Ghoshhajra**		LaBounty"		Raff		Tung"		Larson	Squire	
	8.8	100%	8.8	100%	8.8	100%	8.8	100%	88	8/8 100%	16,17,19,22,26	11.12.13	
Clarity/Style	55	100%	5/5	100%	55	100%	5/5	100%	5/5	100%	1,4	2,3,7	
Contextual Elements	1/6	17%	3/6	50%	1.6	17%	6.6	100%	0.6	0%	9,20,25	8,14,21	
Cost	0.2	0%	1/2	50%	1/2	50%	2/2	100%	0/2	0%		31,40	
Details for Replication	5/7	7176	7/7	100%	5/7	7176	7/7	100%	57	71%		9,10,15, 16,17,19, 20	
Feasible intervention	45	80%	5/5	100%	45	80%	5/5	100%	3/5	60%	8,10,12, 15,27		
Impact of Findings	26	33%	5/6	83%	5.6	83%	6.6	100%	3.6	50%		25,29,35, 37,38,39	
Improvement	3/4	75%	3/4	75%	44	100%	44	100%	3/4	75%	6,13,14, 24		
Limitations	3/5	60%	5/5	100%	3/5	60%	5.5	100%	3/5	60%		18,24,32,33,34	
Problem	3/4	75%	44	100%	3/4	75%	44	100%	44	100%		1,4,5,6	
Qf Outcome	5/11	45%	8/11	73%	8/11	73%	11/11	100%	11/11	100%	2,3,5,7	22,23,26, 27,28,30,36	
QI Tools	0.2	0%	2/2	100%	0.2	0%	2/2	100%	1/2	50%	18,21		
Workflow	0.2	0%	2/2	100%	02	0%	2/2	100%	1/2	50%	11,23		
Total	39/67	58%	58/ 67	87%	47/67	70%	67/67	100%	47/67	70%	Total questions-27	Total questions=40	

We found that only one study (Raff et al.) met 100% of the criteria. The others scores ranged from 58% to 87%, which suggests that there may be insufficient information contained in these articles for replication and implementation into clinical practice.

The vast majority of studies did not include intervention cost, QI tools used or workflow modifications required.





St. Michael's Inspired Care. Inspiring Science.

Systematic Review of the Adult Weight-Based Computed Tomography Protocol Literature for Clinical Implementation, Radiation Dose Optimization and Knowledge Translation

											Question numbers fr	rom original checklists
Domains	Froemming ³⁹		Ghoshhajra ⁶²		LaBounty ⁵⁴		Raff ⁴⁹		Tung ⁷⁵		Larson	Squire
Appropriate Methods	8/8	100%	8/8	100%	8/8	100%	8/8	100%	8/8	100%	16,17,19,22,26	11,12,13
Clarity/Style	5/5	100%	5/5	100%	5/5	100%	5/5	100%	5/5	100%	1,4	2,3,7
Contextual Elements	1/6	17%	3/6	50%	1/6	17%	6/6	100%	0/6	0%	9,20,25	8,14,21
Cost	0/2	0%	1/2	50%	1/2	50%	2/2	100%	0/2	0%		31,40
Details for Replication	5/7	71%	7/7	100%	5/7	71%	7/7	100%	5/7	71%		9,10,15, 16,17,19, 20
Feasible intervention	4/5	80%	5/5	100%	4/5	80%	5/5	100%	3/5	60%	8,10,12, 15,27	
Impact of Findings	2/6	33%	5/6	83%	5/6	83%	6/6	100%	3/6	50%		25,29,35, 37,38,39
Improvement	3/4	75%	3/4	75%	4/4	100%	4/4	100%	3/4	75%	6,13,14, 24	
Limitations	3/5	60%	5/5	100%	3/5	60%	5/5	100%	3/5	60%		18,24,32, 33,34
Problem	3/4	75%	4/4	100%	3/4	75%	4/4	100%	4/4	100%		1,4,5,6
QI Outcome	5/11	45%	8/11	73%	8/11	73%	11/11	100%	11/11	100%	2,3,5,7	22,23,26, 27,28,30,36
QI Tools	0/2	0%	2/2	100%	0/2	0%	2/2	100%	1/2	50%	18,21	
Workflow	0/2	0%	2/2	100%	0/2	0%	2/2	100%	1/2	50%	11,23	
Total	39/67	58%	58/67	87%	47/67	70%	67/67	100%	47/67	70%	Total questions=27	Total questions=40





Conclusions

There are very few articles in the radiology literature on adult WBP implementation that qualified as QI studies.

The majority of the articles identified as QI studies may lack the information necessary to replicate and implement the described WBPs.

We suggest that QI studies on WBPs include more information about the local context of implementation successes (or failures), associated costs, necessary workflow modifications and QI tools such as measurement/evaluation strategies.

If standards and guidelines require QI in areas of CT radiation dose management, then high-quality QI studies need to be encouraged through the scientific peer-review process.





St. Michael's Inspired Care. Inspiring Science.

Systematic Review of the Adult Weight-Based Computed Tomography Protocol Literature for Clinical Implementation, Radiation Dose Optimization and Knowledge Translation

Limitations

We did not search the "grey literature" to identify WBPs or relevant QI methodologies. Therefore, certain WBPs such as those of the AAPM are not included.

MK(M6

Data and conclusions are preliminary; this literature search has been extended through the first half of 2016.

Some of the articles we identified as QI studies may not have been written with a specific QI reporting framework in mind. This may explain the absence of certain information that should be included in QI studies.





MK(M6 Not sure what you are trying to say here. Marie Kathleen (Kate) MacGregor, 10/25/2016

Disclosures

No conflicts of interest to disclose.





St. Michael's Inspired Care. Inspiring Science.

Systematic Review of the Adult Weight-Based Computed Tomography Protocol Literature for Clinical Implementation, Radiation Dose Optimization and Knowledge Translation

Acknowledgements

Bridget Morant, MLIS Information Specialist Scotiabank Health Sciences Library



